ELSEVIER

Contents lists available at ScienceDirect

Neurocomputing

journal homepage: www.elsevier.com/locate/neucom



BiERU: Bidirectional emotional recurrent unit for conversational sentiment analysis



Wei Li^a, Wei Shao^b, Shaoxiong Ji^c, Erik Cambria^{a,*}

- ^a School of Computer Science and Engineering, Nanyang Technological University, Singapore
- ^b Department of Computer Science, City University of Hong Kong, Hong Kong Special Administrative Region
- ^c Department of Computer Science, Aalto University, Finland

ARTICLE INFO

Article history: Received 7 March 2021 Revised 3 July 2021 Accepted 25 September 2021 Available online 5 October 2021 Communicated by Zidong Wang

Keywords: Conversational sentiment analysis Emotional recurrent unit Contextual encoding Dialogue systems

ABSTRACT

Sentiment analysis in conversations has gained increasing attention in recent years for the growing amount of applications it can serve, e.g., sentiment analysis, recommender systems, and human-robot interaction. The main difference between conversational sentiment analysis and single sentence sentiment analysis is the existence of context information that may influence the sentiment of an utterance in a dialogue. How to effectively encode contextual information in dialogues, however, remains a challenge. Existing approaches employ complicated deep learning structures to distinguish different parties in a conversation and then model the context information. In this paper, we propose a fast, compact and parameter-efficient party-ignorant framework named bidirectional emotional recurrent unit for conversational sentiment analysis. In our system, a generalized neural tensor block followed by a two-channel classifier is designed to perform context compositionality and sentiment classification, respectively. Extensive experiments on three standard datasets demonstrate that our model outperforms the state of the art in most cases.

© 2021 Elsevier B.V. All rights reserved.

1. Introduction

Sentiment analysis and emotion recognition are of vital importance in dialogue systems and have recently gained increasing attention [1]. They can be applied to a lot of scenarios such as mining the opinions of speakers in conversations and improving the feedback of robot agents. Moreover, sentiment analysis in live conversations can be used in generating talks with certain sentiments to improve human-machine interaction. Existing approaches to conversational sentiment analysis can be divided into partydependent approaches, like DialogueRNN [2], and party-ignorant approaches, such as AGHMN [3]. Party-dependent methods distinguish different parties in a conversation while party-ignorant methods do not. Both party-dependent and party-ignorant models are not limited to dyadic conversations. Nevertheless, partyignorant models can be easily applied to multi-party scenarios without any adjustment. In this paper, we propose a fast, compact and parameter-efficient party-ignorant framework based on the emotional recurrent unit (ERU), a recurrent neural network that contains a generalized neural tensor block (GNTB) and a twochannel feature extractor (TFE) to tackle conversational sentiment analysis.

Context information is the main difference between dialogue sentiment analysis and single sentence sentiment analysis tasks. It sometimes enhances, weakens, or reverses the raw sentiment of an utterance (Fig. 1). There are three main steps for sentiment analysis in a conversation: obtaining the context information, capturing the influence of the context information for an utterance, and extracting emotional features for classification. Existing dialogue sentiment analysis methods like c-LSTM [4], CMN [5], DialogueRNN [2], and DialogueGCN [6] make use of complicated deep neural network structures to capture context information and describe the influence of context information for an utterance.

We redefine the formulation of conversational sentiment analysis and provide a compact structure to better encode the context information, capture the influence of context information for an utterance, and extract features for sentiment classification. According to Mitchell and Lapata [7], the meaning of a complete sentence must be explained in terms of the meanings of its subsentential parts, including those of its singular elements. Compositionality allows language to construct complicated meanings from its simpler terms. This property is often expressed in a manner of principle: the meaning of a whole is a function of the meaning of the components [8]. For conversation, the context of an utterance is

^{*} Corresponding author.

E-mail address: cambria@ntu.edu.sg (E. Cambria).

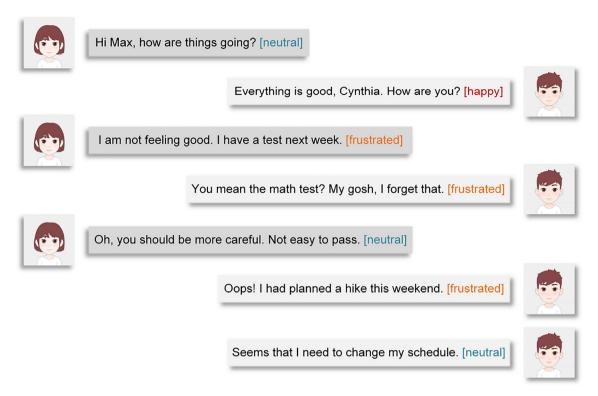


Fig. 1. Illustration of dialogue system and the interaction between talkers.

composed of its historical utterances information. Similarly, context is a function of the meaning of its historical utterances. Therefore, inspired by the composition function in [8], we design GNTB to perform context compositionality in conversation, which obtains context information and incorporates the context into utterance representation simultaneously, then employ TFE to extract emotional features. In this case, we convert the previous three-step task into a two-step task. Meanwhile, the compact structure reduces the computational cost. To the best of our knowledge, our proposed model is the first to perform context compositionality in conversational sentiment analysis.

The GNTB takes the context and current utterance as inputs and is capable of modeling conversations with arbitrary turns. It outputs a new representation of current utterance with context information incorporated (named 'contextual utterance vector' in this paper). Then, the contextual utterance vector is further fed into TFE to extract emotional features. Here, we employ a simple two-channel model for emotion feature extraction.

The long short-term memory (LSTM) unit [9] and onedimensional convolutional neural network (CNN) [10] are utilized for extracting features from the contextual utterance vector. Extensive experiments on three standard datasets demonstrate that our model outperforms state-of-the-art methods with fewer parameters. To summarize, the main contributions of this paper are as follows:

- We propose a fast, compact and parameter-efficient partyignorant framework based on ERU.
- We design GNTB which is suitable for different structures, to perform context compositionality.
- Experiments on three standard benchmarks indicate that our model outperforms the state of the art with fewer parameters.

The remainder of the paper is organized as follows: related work is introduced in Section 2; the mechanism of our model is

explained in Section 3; results of the experiments are discussed in Section 4; finally, concluding remarks are provided in Section 5.

2. Related work

Sentiment analysis is one of the key natural language processing tasks that has drawn great attention from the research community in the last decade [11]. Besides the basic task of binary polarity classification [12], sentiment analysis research has been carried out in many other related topics such as multimodal sentiment analysis [13,14], multilingual sentiment analysis [15], aspectbased sentiment analysis [16], domain adaptation [17,18], rumors and fake news detection [19,20], gender-specific sentiment analysis [21,22], and multitask learning [23], including also applications of sentiment analysis in domains like healthcare [24,25], political forecasting [26], tourism [27], customer relationship management [28], stance classification [29], and dialogue systems [30,31]. Recently, some sophisticated deep learning techniques like capsule networks [32], deep belief networks [33], and hybrid AI [34] are applied to the research of sentiment analysis and aspect-based sentiment analysis.

Sentiment analysis in dialogues, in particular, has become a new trend recently. Poria et al. [4] proposed context-dependent LSTM networks to capture contextual information for identifying sentiment over video sequences, and Ragheb et al. [35] utilized self-attention to prioritize important utterances. Memory networks [36], which introduce an external memory module, was applied to modeling historical utterances in conversations. For example, CMN [5] modeled dialogue histories into memory cells, ICON [37] proposed global memories for bridging self- and inter-speaker emotional influences, and AGHMN [3] proposed hierarchical memory network as utterance reader. Ghosal et al. [38] incorporated commonsense knowledge to enhance emotion recognition. Recent advances in deep learning were also

introduced to conversational sentiment analysis like attentive RNN [2], adversarial training [39], and graph convolutional networks [6]. Another emerging direction is to incorporate Transformer-based contextual embedding. Zhong et al. [40] leveraged commonsense knowledge from external knowledge bases to enrich transformer encoder. Qin et al. [41] built a co-interactive relation network to model feature interaction from bidirectional encoder representations from transformers (BERT) for joint dialogue act recognition and sentiment analysis.

Neural Tensor Networks (NTN) [42] first proposed for reasoning over relational data are also related to our work. Socher et al. [43] further extended NTN to capture semantic compositionality for sentiment analysis. The authors proposed a tensor-based composition function to learn sentence representation recursively, which solves the issue when words function as operators that change the meaning of another word.

3. Method

3.1. Problem definition

Given a multiple turns conversation C, the task is to predict the sentiment labels or sentiment intensities of the constituent utterances U_1, U_2, \ldots, U_N . Taking the interactive emotional database IEMOCAP [44] as an example, emotion labels include frustrated, excited, angry, neutral, sad, and happy.

In general, the task is formulated as a multi-class classification problem over sequential utterances while in some scenarios, it is regarded as a regression problem given continuous sentiment intensity. In this paper, utterances are pre-processed and represented as u_t using feature extractors described below.

3.2. Textual feature extraction

Following the tradition of DialogueRNN [2], utterances are first embedded into vector space and then fed into CNN [10] for feature extraction. N-gram features are obtained from each utterance by applying three different convolution filters of sizes 3, 4, and 5,

respectively. Each filter has 50 features-maps. Majumder et al. [2] then uses max-pooling followed by rectified linear unit (ReLU) activation [45] to process the outputs of the convolution operation.

These activation values are concatenated and fed to a 100 dimensional fully connected layer whose outputs serve as the textual utterance representation. This CNN-based feature extraction network is trained at utterance level supervised by the sentiment labels.

3.3. Our model

Our ERU is illustrated in Note 1 of Fig. 2, which consists of two components GNTB and TFE. As mentioned in the introduction, there are three main steps for conversational sentiment analysis, namely obtaining the context representation, incorporating the influence of the context information into an utterance, and extracting emotional features for classification. In this paper, the ERU is employed in a bidirectional manner (BiERU) to conduct the above sentiment analysis task, reducing some expensive computations and converting the previous three-step task into a two-step task as shown in Fig. 2.

Similar to bidirectional LSTM (BiLSTM) [46], two ERUs are utilized for forward and backward passing the input utterances. Outputs from the forward and backward ERUs are concatenated for sentiment classification or regression. More concretely, the GNTB is applied to encoding the context information and incorporating it into an utterance simultaneously; while TFE takes the output of GNTB as input and is used to obtain emotional features for classification or regression.

3.3.1. Generalized neural tensor block

The utterance vector $u_t \in R^d$ with the context information incorporated is named as contextual utterance vector $p_t \in R^d$ in this paper, where d is the dimension of u_t and p_t . At time t, GNTB (Fig. 3: (a)) takes u_t and p_{t-1} as inputs and then outputs p_t , a contextual utterance vector. In this process, GNTB first extracts the context information from p_{t-1} ; it then incorporates the context

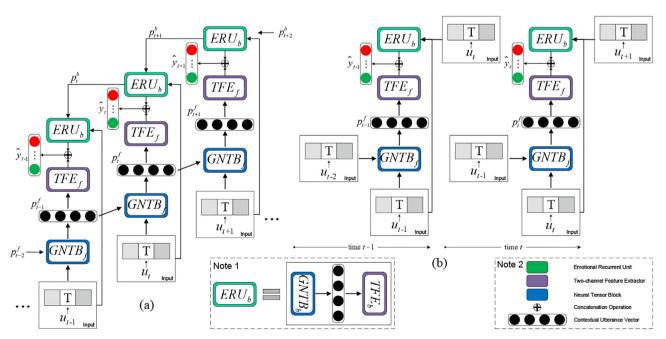
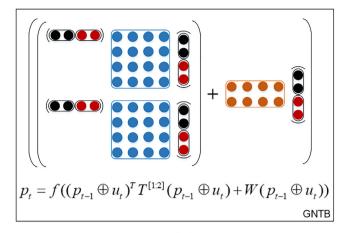


Fig. 2. (a) Architecture of BiERU with global context. (b) Architecture of BiERU with local context. Here p_t^f , TFE_f , and $GNTB_f$ are forward contextual utterance vector, TFE, and GNTB, respectively. p_t^b and ERU_b stand for backward contextual utterance vector and ERU, respectively. \hat{y}_t is the predicted possibility vector of sentiment labels. T refers to textual modality in this paper. In our model, we only focus on textual modality. The detailed structures of GNTB and TFE are shown in Fig. 3.



(a)

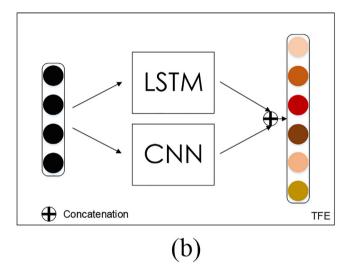


Fig. 3. (a) GNTB when $u_t \in \mathbb{R}^2$. (b) TFE. The input of LSTM and CNN is context utterance vector p_t , and output is emotion features e_t .

information into u_t ; finally, contextual utterance vector p_t is obtained. The first step is to capture the context information and the second step is to integrate the context information into current utterance. The combination of these two steps is regarded as context compositionality in this paper. To the best of our knowledge, this is the first work to perform context compositionality in conversational sentiment analysis. GNTB is the core part that achieves the context compositionality. The formulation of GNTB is described below:

$$p_t = f(m_t^T T^{[1:k]} m_t + W m_t)$$
 (1)

$$m_t = p_{t-1} \oplus u_t \tag{2}$$

where $m_t \in R^{2d}$ is the concatenation of p_{t-1} and $u_t; f$ is an activation function, such as tanh and sigmoid; the tensor $T^{[1:k]} \in R^{2d \times 2d \times k}$ and the matrix $W \in R^{k \times 2d}$ are the parameters used to calculate p_t . Each slice $T^{[i]} \in R^{2d \times 2d}$ can be interpreted as capturing a specific type of context compositionality. Each slice $W^{[i]} \in R^{1 \times 2d}$ maps contextual utterance vector p_t and utterance vector u_t into the context compositionality space. Here we have k different context compositionality types, which constitutes k-dimensional context compositionality space. The main advantage over the previous NTN [42], which is a

special case of the GNTB when k is set to d, is that GNTB is suitable for different structures rather than only the recursive structure and the space complexity of GNTB is $O(kd^2)$ compared with $O(d^3)$ in NTN. In order to further reduce the number of parameters, we employ the following low-rank matrix approximation for each slice $T^{[i]}$:

$$T^{[i]} = UV + diag(e) \tag{3}$$

where $U \in R^{2d \times r}$, $V \in R^{r \times 2d}$, $e \in R^{2d}$ and $r \ll d$.

3.3.2. Two-channel feature extractor

We utilize TFE to refine the emotion features from contextual vector p_t . As shown in Fig. 3: (b), the TFE is a two-channel model, including an LSTM cell [9] branch and a one-dimensional CNN [10] branch. The two branches receive the same contextual utterance vector p_t and produce outputs that may contain complementary information [47].

At time t, the LSTM cell takes hidden state h_{t-1} , cell state c_{t-1} and the contextual utterance vector p_t as inputs, where h_{t-1} and c_{t-1} are obtained from the last time step t-1. The outputs of the LSTM cell are updated hidden state h_t and cell state c_t . The hidden state h_t is regarded as the emotion feature vector. The CNN receives p_t as input and outputs the emotion feature vector l_t . Finally, the outputs of LSTM cell branch h_t and CNN branch l_t are concatenated into an emotion feature vector e_t which is also the output of ERU. The formulas of TFE are as follows:

$$h_t, c_t = LSTMCell(p_t, (h_{t-1}, c_{t-1})$$

$$\tag{4}$$

$$l_t = CNN(p_t) \tag{5}$$

$$e_t = h_t \oplus l_t \tag{6}$$

3.3.3. Sentiment classification & regression

Taking emotion feature e_t as input, we use a linear neural network $W_c \in R^{D_c \times n_class}$ followed by a softmax layer to predict the sentiment labels, where n_class is the number of sentiment labels.

Then, we obtain the probability distribution S_t of the sentiment labels. Finally, we take the most possible sentiment class as the sentiment label of the utterance u_t :

$$S_t = Softmax(W_c^T e_t) \tag{7}$$

$$\hat{y_t} = \arg\max_{i}(S_t[i]) \tag{8}$$

For sentiment regression task, we use a linear neural network $W_r \in R^{D_e \times 1}$ to predict the sentiment intensity. Then, we obtain the predicted sentiment intensity q_r :

$$q_t = W_r^{\mathrm{T}} e_t \tag{9}$$

where $W_s \in R^{D_e \times n_class}, e_t \in R^{D_e}, S_t \in R^{n_class}, q_t$ is a scalar and $\hat{y_t}$ is the predicted sentiment label for utterance u_t .

3.3.4. Training

For the classification task, we choose cross-entropy as the measure of loss and use L2-regularization to relieve overfitting. The loss function is:

$$L = -\frac{1}{\sum_{s=1}^{N} c(s)} \sum_{i=1}^{N} \sum_{j=1}^{c(i)} \log S_{i,j} [y_{i,j}] + \lambda \|\theta\|_{2}$$
 (10)

For the regression task, we choose the mean square error (MSE) to measure loss, and L2-regularization to relieve overfitting. The loss function is:

$$L = \frac{1}{\sum_{i=1}^{N} c(s)} \sum_{i=1}^{N} \sum_{j=1}^{c(i)} (q_{i,j} - z_{i,j})^2 + \lambda \|\theta\|_2$$
 (11)

where N is the number of samples/conversations, $S_{i,j}$ is the probability distribution of sentiment labels for utterance j of conversation $i, y_{i,j}$ is the expected class label of utterance j of conversation $i, q_{i,j}$ is the predicted sentiment intensity of utterance j of conversation $i, z_{i,j}$ is the expected sentiment intensity of utterance j of conversation i, c(i) is the number of utterances in sample i, λ is the L2-regularization weight, and θ is the set of trainable parameters. We employ stochastic gradient descent based Adam [48] optimizer to train our network.

3.4. Bidirectional emotion recurrent unit variants

Our model has two different forms according to the source of context information, namely bidirectional emotion recurrent unit with global context (BiERU-gc) and bidirectional emotion recurrent unit with local context (BiERU-lc).

3.4.1. BiERU-gc

According to Eq. (1), GNTB extracts the context information from p_{t-1} , integrates the context information into u_t , and thus obtains the contextual utterance vector p_t . Based on the definition of contextual utterance vector, p_{t-1} is the utterance vector that contains information of u_{t-1} and p_{t-2} . In this case, the contextual utterance vector p_t holds the context information from all the preceding utterances $u_1, u_2, \cdots, u_{t-1}$ in a recurrent manner. Bidirectional neural networks have empirically gained improved performance than its counterpart with only forward propagation [49]. As shown in Fig. 2: (a), we utilize the bidirectional setting to capture context information from surrounding utterances. The BiERU in Fig. 2: (a) is named as BiERU-gc.

3.4.2. BiERU-lc

Following Eq. (1), GNTB extracts the context information from the contextual utterance vector p_{t-1} , and p_{t-1} contains the context information of all the preceding utterances $u_1, u_2, \cdots, u_{t-2}$ as mentioned above. If replacing p_{t-1} with u_{t-1} in Eq. (1) and (2), p_t contains the information of u_{t-1} and u_t . In other words, u_{t-1} is not only an utterance vector, but also works as the context of u_t . As shown in Fig. 2: (b), bidirectional ERU makes p_t obtain the future information u_{t+1} . In this case, GNTB extracts the context information from u_{t-1} and u_{t+1} , which are the adjacent utterances of u_t . We name this model as BiERU-lc.

4. Experiments

In this section, we conduct a series of comparative experiments to evaluate the performance of our proposed model (Codes are available on our GitHub¹) and perform a thorough analysis.

4.1. Datasets

We use three datasets for experiments, i.e., AVEC [50], IEMOCAP [44] and MELD [51], which are also used by some representative models such as DialogueRNN [2] and DialogueGCN [6]. We conduct the standard data partition rate (details in Table 1).

Originally, these three datasets are multimodal datasets. Here, we focus on the task of textual conversational sentiment analysis and only use the textual modality to conduct our experiments.

 Table 1

 Statistical information and data partition of datasets used in this paper.

DATASET	Partition	Utterance Count	Dialogue Count		
IEMOCAP	train + val	5810	120		
	test	1623	31		
AVEC	train + val	4368	63		
	test	1430	32		
MELD	train + val	11098	1153		
	test	2610	280		

IEMOCAP. The IEMOCAP [44] is a dataset of two-way conversations involved with ten distinct participators. It is recorded as videos where every video clip contains a single dyadic dialogue, and each dialogue is further segmented into utterances. Each utterance is labeled as one sentiment label from six sentiment labels, i.e., happy, sad, neutral, angry, excited and frustrated [52]. The dataset includes three modalities: audio, textual and visual. Here, we only use textual modality data in experiments.

AVEC. The AVEC dataset [50] is a modified version of the SEMAINE database [53] that contains interactions between human speakers and robots. Unlike IEMOCAP, each utterance in the AVEC dataset is given an annotation every 0.2 s with one of four real valued attributes, i.e., valence ([-1,1]), arousal ([-1,1]), expectancy ([-1,1]), and power ($[0,\infty]$). Our experiments use the processed utterance-level annotation [2], and treat four affective attributes as four subsets for evaluation.

MELD. The MELD [51] is a multimodal and multiparty sentiment analysis/classification database. It contains textual, acoustic, and visual information for more than 13,000 utterances from the Friends TV series. The sentiment label of each utterance in a dialogue lies within one of the following seven sentiment classes: fear, neutral, anger, surprise, sadness, joy and disgust.

4.2. Baselines and settings

To evaluate the performance of our model, we choose the following models as strong baselines including the state-of-the-art methods.

c-LSTM [4] The c-LSTM uses bidirectional LSTM [9] to learn contextual representation from the surrounding utterances. When combined with the attention mechanism, it becomes the c-LSTM + Att.

CMN [5] This model utilizes memory networks and two different GRUs [54] for two speakers for representation learning of utterance context from dialogue history.

DialogueRNN [2] It distinguishes different parties in a conversation interactively, with three GRUs representing the speaker states, context, and emotion. It has several variants including DialogueRNN + Att with attention mechanism and bidirectional BiDialgoueRNN.

DialogueGCN [6] This model employs graph neural networks based approach through which context propagation issue can be addressed, to detect sentiment in conversations. AGHMN [3] It utilizes hierarchical memory networks with BiGRUs for utterance reader and fusion, and attention mechanism for memory summarizing.

Settings. All the experiments are performed using CNN extracted features as described in the Method section. For a fair comparison with the state-of-the-art DialogueRNN model, we use their utterance representation directly.²

To alleviate over-fitting, we employ Dropout [55] over the outputs of GNTB and TFE. For the nonlinear activation function, we

¹ https://github.com/Maxwe11y/BiERU.

² Extracted features of two datasets are available at https://github.com/sentic-net/conv-emotion.

Table 2 Hyper-parameters of our BiERU-lc model on different datasets.

DATASET	Dropout Rate	Learning Rate	Regularization Weight	
IEMOCAP	0.8	0.0001	0.001	
AVEC.VALENCE	0.5	0.0001	0.0002	
AVEC.AROUSAL	0.8	0.0001	0.0002	
AVEC.EXPECTANCY	0.5	0.00005	0.0005	
AVEC.POWER	0.8	0.0001	0.0001	
MELD	0.7	0.0005	0.001	

choose the sigmoid function for sentiment classification and the ReLU function for sentiment regression. Our model is optimized by an Adam optimizer [48]. Hyper-parameters are tuned manually. Batch size is set as 1. We set the rank for all the experiments to r=10. Our model is implemented using PyTorch [56]. In Table 2, we display the hyper-parameters of our BiERU-lc model on the three standard datasets.

4.3. Results

We compare our model with baselines on textual modality using three standard benchmarks. We run the experiment five times and report the average results. Overall, our model outperforms all the baseline methods including state-of-the-art models like DialogueRNN, DialogueGCN and AGHMN on these datasets, and markedly exceeds in some indicators as the results show in Table 3.

For the IEMOCAP dataset as a classification problem, we use accuracy for each class, and weighted average of accuracy and f1-score for measuring the overall performance. As for the AVEC dataset, standard metrics for the regression task including Pearson correlation coefficient (r) are used for evaluation. We use weighted average of accuracy as the measure of performance on the MELD dataset.

4.3.1. Comparison with the state of the art

We firstly compare our proposed BiERU with state-of-the-art methods DialogueGCN, DialogueRNN and AGHMN on IEMOCAP, AVEC and MELD, respectively.

IEMOCAP. As shown in Table 3, our proposed BiERU-gc model exceeds the best model DialogueGCN by 0.10% and 0.06% in terms of weighted average accuracy and f1-score, respectively. And the BiERU-lc model pushes up state-of-the-art results by 0.84% and 0.41% for weighted average accuracy and f1-score, respectively. For all 14 indicators on the IEMOCAP dataset, our models outperform at 7 indicators and have more balanced performances over these six classes. In particular, the accuracy of "happy" of our proposed BiERU-lc is higher than the result of DialgoueGCN by 14.82%. In the DialogueGCN model, the authors employ a two-

layer graph convolutional network to model the interactions between speakers within a sliding window. For dyadic conversations, there are 4 different relations and context information is scattered into each relation. In this case, however, the context information is incomplete and inadequate for each relation. Besides, window size is fixed, which makes it inflexible to different scenarios. Our proposed models, to some extent, is more capable of capturing adequate context information. To sum up, the experimental results indicate that BiERU models can effectively capture contextual information and extract rich emotion features to boost the overall performance and achieve relatively balanced results.

AVEC. Among these four attributes, our model outperforms DialogueRNN for "valence", "arousal" and "expectancy" attributes and obtains the same results on the "power" attribute. The pearson correlation coefficient r of BiERU-gc is 0.04 higher than its counterpart in terms of "arousal" (Table 4). As for the BiERU-lc model, it is 0.05 higher in r. For the attributes "expectancy" and "valence", the BiERU-lc model is 0.01 higher in r. As for the attribute "power", although our best model does not outperform the state-of-the-art method, it surpasses most of the other baseline methods including CMN and c-LSTM. Overall, the BiERU-lc model works well on all the attributes, considering the benchmark performances are very high. As mentioned in part 1 of Section 4, AVEC is composed of conversations between human speakers and robots. Robots are not good at identifying global information and tend to respond to adjacent queries from human speakers. This is one possible reason that our BiERU-lc model has better performances than baselines and BiERU-gc since it is skilled at capturing local context information.

MELD. Three factors make it considerably harder to model sentiment analysis on MELD in comparison with IEMOCAP and AVEC datasets. First, the average number of turns in a MELD conversation is 10 while it is close to 50 on the IEMOCAP. Second, there are more than 5 speakers in most of the MELD conversations, which means most of the speakers only utter one or two utterances per conversation. What's worse, sentiment expressions rarely exist in MELD utterances and the average length of MELD utterances is much shorter than it is in IEMOCAP and AVEC datasets. For a partydependent model like DialogueRNN, it is hard to model interdependency between speakers. We find that the performances of party-ignorant models such as c-LSTM and AGHMN are slightly better than party-dependent models on this dataset. Our BiERU models utilize GNTB to perform context compositionality and achieve the state-of-the-art average accuracy of 60.9%, outperforming AGHMN by 0.6% and DialogueRNN by 4.8%.

4.3.2. Comparison between BiERU-gc and BiERU-lc

The proposed two variants take different context inputs. The BiERU-gc model takes the output of GNTB at the last time step and the current utterance as the input of GNTB at the current time step. And the BiERU-lc model uses the last utterance and current utterance as input of GNTB at the current time step. According to

Table 3Comparison with baselines on IEMOCAP and MELD datasets using textual modality. Average score of accuracy and f1-score are weighted. "-" represents no results reported in original paper.

METHODS							IEMO	OCAP							MELD
	Haj	рру	S	ad	Neu	ıtral	An	gry	Exc	ited	Frust	rated	Ave	rage	Average
	Acc.	F1	Acc.												
c-LSTM	30.56	35.63	56.73	62.90	57.55	53.00	59.41	59.24	52.84	58.85	65.88	59.41	56.32	56.19	57.5
CMN	25.00	30.38	55.92	62.41	52.86	52.39	61.76	59.83	55.52	60.25	71.13	60.69	56.56	56.13	_
DialogueRNN	25.69	33.18	75.10	78.80	58.59	59.21	64.71	65.28	80.27	71.86	61.15	58.91	63.40	62.75	56.1
DialogueGCN	40.62	42.75	89.14	84.54	61.92	63.54	67.53	64.19	65.46	63.08	64.18	66.99	65.25	64.18	_
AGHMN	48.30	52.1	68.30	73.3	61.60	58.4	57.50	61.9	68.10	69.7	67.10	62.3	63.50	63.50	60.3
BiERU-gc	49.81	32.75	81.26	82.37	65.00	60.45	67.86	65.39	63.14	73.29	59.77	60.68	65.35	64.24	60.7
BiERU-lc	55.44	31.56	80.19	84.13	64.73	59.66	69.05	65.25	63.18	74.32	61.06	61.54	66.09	64.59	60.9

Table 4 Comparison with baselines on AVEC dataset using textual modality. r stands for Pearson correlation coefficient.

METHODS		A	VEC	
	Valence r	Arousal r	Expectancy r	Power r
c-LSTM	0.16	0.25	0.24	0.10
CMN	0.23	0.29	0.26	-0.02
DialogueRNN	0.35	0.59	0.37	0.37
BiERU-gc	0.30	0.63	0.36	0.36
BiERU-lc	0.36	0.64	0.38	0.37

experimental results in Tables 3 and 4, the overall performance of BiERU-lc is better than BiERU-gc.

For IEMOCAP datasets, the BiERU-lc model surpasses the BiERU-gc model by 0.74% and 0.45% in terms of weighted average accuracy and f1-score, respectively. For the AVEC and MELD datasets, BiERU-lc also outperforms its counterpart. One possible explanation is that context information of a contextual utterance vector in BiERU-gc comes from all utterances in the current conversation. However, in BiERU-lc, the context information comes from neighborhood utterances. In this case, context information of BiERU-gc contains redundant information and thus has a negative impact on emotion feature extraction.

4.4. Case study

Fig. 5 illustrates a conversation snippet classified by our BiERUlc method. In this snippet, person A is initially in a frustrated state while person B acts as a listener in the beginning. Then, person A changes his/her focus and questions person B on his/her job state. Person B tries to use his/her own experience to help person A get rid of the frustrating state. This snippet reveals that the sentiment of a speaker is relatively steady and the interaction between speakers may change the sentiment of a speaker. Our BiERU-lc method shows good ability in capturing the speaker's sentiment (turns 9, 11, 12, 14) and the interaction between speakers (turn 10). The sentiment in turn 13 is very subtle. Turn 13 contains a little bit of frustration since he/she is not satisfied with his/her job state. However, considering that person B attempts to help person A, turn 13 is more likely to be in a neutral stand. Besides, we also display the prediction results of baselines including the state of the art in Fig. 5. On the one hand, both the DialogueRNN and DialogueGCN models cannot successfully model the interaction between the two speakers in this dialogue snippet. On the other hand, the two base-

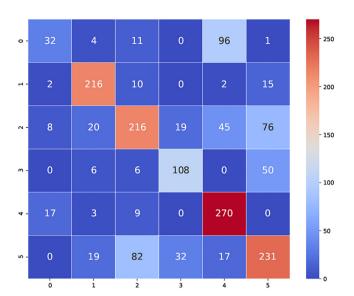


Fig. 4. Heat map of confusion matrix of BiERU-lc.

lines are more likely to classify a few consecutive utterances into the same emotion label, which indicates that they are insensitive to the context information. In contrast, our BiERU-gc model gets better results and detects the emotion shifting from frustrated to neutral and from frustrated to neutral. However, global context may contain noise information that is not related to the current utterance, which weakens the proportion of related information and makes the BiERU-gc model less sensitive to sentiment shifting. In this case, the BiERU-lc model obtains the best results on this dialogue snippet since it is more sensitive to the context information and has a better context compositionality ability in general.

4.5. Visualization

We use visualization to provide some insights into the proposed model. Firstly, we visualize the confusion matrix in the form of a heat map to describe the performance of our BiERU-lc model. The heat maps of BiERU-lc on the IEMOCAP dataset are shown in Fig. 4. Our model has a balanced performance over all the sentiment classes.

Secondly, we perform a deeper analysis of our proposed model and DialogueRNN by visualizing the learned emotion feature

TURN	Utterances from Person A	Utterances from Person B	DialogueRNN	DialogueGCN	BiERU-gc	BiERU-lc	Ground Truth
9	But, I mean, I don't want to keep those jobs. I don't want those jobs. It's not what I want to do.		neutral	neutral	frustrated	frustrated	frustrated
10		Right.	neutral	neutral	neutral	neutral	neutral
11	But, I don't know. God, what am I going to do? Should I go back to school? I can't- I can't afford to go back to school.		neutral	neutral	frustrated	frustrated	frustrated
12	What do you do?		neutral	neutral	frustrated	frustrated	frustrated
13		Well, I mean, right now I'm just doing a little bit of everything. And I don't- I don't think that I'm in like a profession, like career oriented place.	neutral	neutral	frustrated	frustrated	neutral
14	You plan on being there forever? I mean, Like, what do you		neutral	neutral	frustrated	neutral	neutral

Fig. 5. Illustration of a conversation snippet from IEMOCAP dataset.

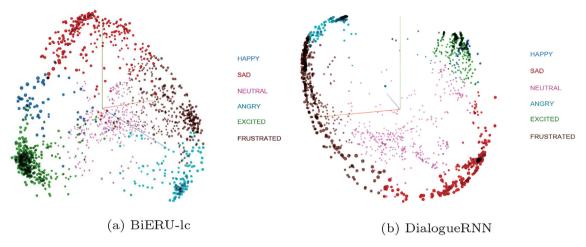


Fig. 6. Visualization of learned emotion features via dimensionality reduction.

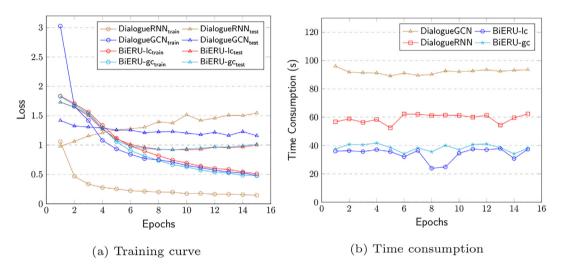


Fig. 7. Training curve and time consumption logged on a single GPU using the IEMOCAP dataset.

representations on IEMOCAP as shown in Fig. 6a and b. Vectors fed into the last dense layer followed by softmax for classification are regarded as emotion feature representations of utterances. We use principal component analysis [57] to reduce the dimension of emotion representations from our model (BiERU-lc) and DialogueRNN. The emotion representation is reduced to be 3-dimensional. In Fig. 6a and b, each color represents a predicted sentiment label and the same color means the same sentiment label. The figures show that our model outperforms on extracting emotion features of utterances labeled "happy", which is consistent with the results in Table 2. In detail, neutral is an intermediate emotion and every other emotion can smoothly transfer into neutral and vice versa. Therefore, in both our BiERU model and DialogueRNN model, neutral has more overlapping regions compared with other emotions. Compared with DialogueRNN, our model distinguishes happy & excited, frustrated & angry more clearly. Therefore, our model has the ability to learn better emotion features to some extent.

4.6. Efficiency analysis

We analyze the efficiency of our proposed BiERU model by comparing it with two recent strong baselines. Two variants of our model, i.e., BiERU-gc and BiERU-lc, are included. We choose Dia-

logueRNN and DialogueGCN for comparison as these two are recent competitive methods with public source code. Our proposed model has advantages over DialogueRNN, in terms of convergence capacity, the number of trainable parameters, and training time. In the comparison with DialogueGCN, our models take much less training time. Fig. 7a shows the training curve with training and testing loss plotted. We utilize the same loss function for all the compared models. Our BiERU-lc and BiERU-gc show comparable convergence speed with their counterparts, while DialogueRNN is prone to overfitting.

Our BiERU-gc has fewer trainable parameters and takes less training time than DialogueRNN and DialogueGCN. Moreover, BiERU-lc with low-rank matrix approximation has further reduced trainable parameters. For 100D feature input in the IEMOCAP dataset, our model has about 0.5 M parameters, while DialogueRNN requires around 1 M. For the 600D MELD dataset, DialogueRNN has 2.9 M parameters, and our BiERU-lc only has 0.6 M. With much fewer parameters, our model consequently trains faster than its counterpart as shown in Fig. 7b, where training time is logged in a single NVIDIA Quadro M5000. Our BiERU model with either global or local context is more parameter-efficient and less time-consuming for training.

Table 5Results of ablated BiERU on the IEMOCAP dataset. Accuracy and F1-score are weighted average.

GNTB	TFE	ACCURACY	F1-SCORE		
_	+	55.45	55.17		
+	_	49.85	49.42		
+	+	65.93	64.63		

4.7. Ablation study

To further explore our proposed BiERU model, we perform an ablation study on its two main components, i.e., GNTB and TFE. We conduct experiments on the IEMOCAP dataset with individual GNTB and TFE modules separately, and their combination, i.e., the complete BiERU. Experimental results on the IEMOCAP dataset are illustrated in Table 5.

The performance of sole GNTB or TFE is low in terms of accuracy and f1-score. The reason is that outputs of GNTB mainly contain context information and outputs of TFE lack context information. However, when these two modules are combined together as the BiERU model, the accuracy and f1-score increase dramatically, which proves the effectiveness of our BiERU model. More importantly, the GNTB and TFE modules couple significantly well to enhance the performance.

5. Conclusion

In this paper, we proposed a fast, compact and parameterefficient party-ignorant framework BiERU for sentiment analysis in conversations. Our proposed GNTB, skilled at context compositionality, reduced the number of parameters and was suitable for different structures. Additionally, our TFE is capable of extracting high-quality emotion features for sentiment analysis. We proved that it is feasible to both simplify the model structure and improve performance simultaneously.

Our model outperforms current state-of-the-art models on three standard datasets in most cases. In addition, our method has the ability to model conversations with arbitrary turns and speakers, which we plan to study further in the future. Finally, we also plan to adopt more recent emotion categorization models, e.g., the Hourglass of Emotions, to better distinguish between similar yet different emotions.

CRediT authorship contribution statement

Wei Li: Software, Conceptualization, Methodology, Investigation, Validation, Writing – original draft, Writing – review & editing. **Wei Shao:** Software, Investigation, Writing – original draft, Formal analysis, Writing – review & editing. **Shaoxiong Ji:** Writing – original draft, Writing – review & editing, Validation. **Erik Cambria:** Supervision, Writing – review & editing, Resources, Funding acquisition, Project administration.

Declaration of Competing Interest

The authors declare that they have no known competing financial interests or personal relationships that could have appeared to influence the work reported in this paper.

Acknowledgements

This research is supported by the Agency for Science, Technology and Research (A*STAR) under its AME Programmatic Funding Scheme (Project # A18A2b0046).

References

- Y. Ma, K.L. Nguyen, F. Xing, E. Cambria, A survey on empathetic dialogue systems, Inf. Fusion 64 (2020) 50–70.
- [2] N. Majumder, S. Poria, D. Hazarika, R. Mihalcea, A. Gelbukh, E. Cambria, DialogueRNN: an attentive rnn for emotion detection in conversations, in: Proceedings of the AAAI Conference on Artificial Intelligence, vol. 33, 2019, pp. 6818–6825.
- [3] W. Jiao, M. Lyu, I. King, Real-time emotion recognition via attention gated hierarchical memory network, Proceedings of the AAAI Conference on Artificial Intelligence 34 (05) (2020) 8002–8009.
- [4] S. Poria, E. Cambria, D. Hazarika, N. Majumder, A. Zadeh, L.-P. Morency, Context-dependent sentiment analysis in user-generated videos, in: Proceedings of the 55th Annual Meeting of the Association for Computational Linguistics (Volume 1: Long Papers), 2017, pp. 873–883.
- [5] D. Hazarika, S. Poria, A. Zadeh, E. Cambria, L.-P. Morency, R. Zimmermann, Conversational memory network for emotion recognition in dyadic dialogue videos, in: Proceedings of the 2018 Conference of the North American Chapter of the Association for Computational Linguistics: Human Language Technologies, Volume 1 (Long Papers), 2018, pp. 2122–2132.
- [6] D. Ghosal, N. Majumder, S. Poria, N. Chhaya, A. Gelbukh, DialogueGCN: a graph convolutional neural network for emotion recognition in conversation, in: Proceedings of the 2019 Conference on Empirical Methods in Natural Language Processing and the 9th International Joint Conference on Natural Language Processing (EMNLP-IJCNLP), Association for Computational Linguistics, Hong Kong, China, 2019, pp. 154–164.
- [7] J. Mitchell, M. Lapata, Composition in distributional models of semantics, Cogn. Sci. 34 (8) (2010) 1388–1429.
- [8] B. Partee, Lexical semantics and compositionality, An invitation to cognitive science: Language 1 (1995) 311–360.
- [9] S. Hochreiter, J. Schmidhuber, Long short-term memory, Neural Comput. 9 (8) (1997) 1735–1780.
- [10] Y. Kim, Convolutional neural networks for sentence classification, arXiv preprint arXiv:1408.5882.
- [11] E. Cambria, H. Wang, B. White, Guest editorial: big social data analysis, Knowl.-Based Syst. 69 (2014) 1–2.
- [12] L. Zhu, W. Li, Y. Shi, K. Guo, Sentivec: learning sentiment-context vector via kernel optimization function for sentiment analysis, IEEE Trans. Neural Networks Learn. Syst. 32 (6) (2020) 2561–2572.
- [13] A. Zadeh, R. Zellers, E. Pincus, L.-P. Morency, Multimodal sentiment intensity analysis in videos: Facial gestures and verbal messages, IEEE Intell. Syst. 31 (6) (2016) 82–88.
- [14] E. Ragusa, C. Gianoglio, R. Zunino, P. Gastaldo, Image polarity detection on resource-constrained devices, IEEE Intell. Syst. 35 (6) (2020) 50–57.
- [15] A. Esuli, A. Moreo, F. Sebastiani, Cross-lingual sentiment quantification, IEEE Intell. Syst. 35 (3) (2020) 106–114.
- [16] A. Weichselbraun, S. Gindl, F. Fischer, S. Vakulenko, A. Scharl, Aspect-based extraction and analysis of affective knowledge from social media streams, IEEE Intell. Syst. 32 (3) (2017) 80–88.
- [17] A. Bandhakavi, N. Wiratunga, S. Massie, P. Deepak, Lexicon generation for emotion analysis from text, IEEE Intell. Syst. 32 (1) (2017) 102–108.
- [18] F. Xu, J. Yu, R. Xia, Instance-based domain adaptation via multi-clustering logistic approximation, IEEE Intell. Syst. 33 (1) (2018) 78–88.
- [19] M.S. Akhtar, A. Ekbal, S. Narayan, V. Singh, No, that never happened!! investigating rumors on twitter, IEEE Intell. Syst. 33 (5) (2018) 8-15.
- [20] J. Reis, A. Correia, F. Murai, A. Veloso, F. Benevenuto, Supervised learning for fake news detection, IEEE Intell. Syst. 34 (2) (2019) 76–81.
- [21] R. Mihalcea, A. Garimella, What men say, what women hear: Finding genderspecific meaning shades, IEEE Intell. Syst. 31 (4) (2016) 62–67.
- [22] A. Bukeer, G. Roffo, A. Vinciarelli, Type like a man! inferring gender from keystroke dynamics in live-chats, IEEE Intelligent Systems 34 (6).
- [23] Q. Yang, Y. Rao, H. Xie, J. Wang, F.L. Wang, W.H. Chan, Segment-level joint topic-sentiment model for online review analysis, IEEE Intell. Syst. 34 (1) (2019) 43–50.
- [24] D. Mahata, J. Friedrichs, R.R. Shah, J. Jiang, Detecting personal intake of medicine from twitter, IEEE Intell. Syst. 33 (4) (2018) 87–95.
- [25] S.A. Qureshi, S. Saha, M. Hasanuzzaman, G. Dias, Multitask representation learning for multimodal estimation of depression level, IEEE Intell. Syst. 34 (5) (2019) 45–52.
- [26] M. Ebrahimi, A. Hossein, A. Sheth, Challenges of sentiment analysis for dynamic events, IEEE Intell. Syst. 32 (5) (2017) 70–75.
- [27] A. Valdivia, V. Luzon, F. Herrera, Sentiment analysis in tripadvisor, IEEE Intell. Syst. 32 (4) (2017) 72–77.
- [28] J.-W. Bi, Y. Liu, Z.-P. Fan, Crowd intelligence: conducting asymmetric impactperformance analysis based on online reviews, IEEE Intell. Syst. 35 (2) (2020) 92–98.
- [29] J. Du, L. Gui, R. Xu, Y. Xia, X. Wang, Commonsense knowledge enhanced memory network for stance classification, IEEE Intell. Syst. 35 (4) (2020) 102–109.
- [30] C. Welch, V. Perez-Rosas, J. Kummerfeld, R. Mihalcea, Learning from personal longitudinal dialog data, IEEE Intell. Syst. 34 (4) (2019) 16–23.
- [31] J. Schuurmans, F. Frasincar, Intent classification for dialogue utterances, IEEE Intell. Syst. 35 (1) (2020) 82–88.
- [32] B. Zhang, X. Li, X. Xu, K.-C. Leung, Z. Chen, Y. Ye, Knowledge guided capsule attention network for aspect-based sentiment analysis, IEEE/ACM Trans. Audio Speech Lang. Process. 28 (2020) 2538–2551.

[33] D. Liu, L. Chen, Z. Wang, G. Diao, Speech expression multimodal emotion recognition based on deep belief network, J. Grid Comput, 19 (2) (2021) 1–13.

- [34] E. Cambria, Y. Li, F. Xing, S. Poria, K. Kwok, SenticNet 6: ensemble application of symbolic and subsymbolic Al for sentiment analysis, CIKM (2020) 105–114.
- [35] W. Ragheb, J. Azé, S. Bringay, M. Servajean, Attention-based modeling for emotion detection and classification in textual conversations, arXiv preprint arXiv:1906.07020.
- [36] S. Sukhbaatar, J. Weston, R. Fergus, et al., End-to-end memory networks, in: Advances in neural information processing systems, 2015, pp. 2440–2448.
- [37] D. Hazarika, S. Poria, R. Mihalcea, E. Cambria, R. Zimmermann, ICON: Interactive conversational memory network for multimodal emotion detection, in: Proceedings of the 2018 Conference on Empirical Methods in Natural Language Processing, 2018, pp. 2594–2604.
- [38] D. Ghosal, N. Majumder, A. Gelbukh, R. Mihalcea, S. Poria, COSMIC: COmmonSense knowledge for eMotion identification in conversations, in: Findings of the Association for Computational Linguistics: EMNLP 2020, Association for Computational Linguistics, Online, 2020, pp. 2470–2481.
- [39] S. Wang, G. Peng, Z. Zheng, Z. Xu, Capturing emotion distribution for multimedia emotion tagging, IEEE Transactions on Affective Computing (01) (5555) 1-1.
- [40] P. Zhong, D. Wang, C. Miao, Knowledge-enriched transformer for emotion detection in textual conversations, in: Proceedings of the 2019 Conference on Empirical Methods in Natural Language Processing and the 9th International Joint Conference on Natural Language Processing (EMNLP-IJCNLP), 2019, pp. 165–176.
- [41] L. Qin, W. Che, Y. Li, M. Ni, T. Liu, Dcr-net: A deep co-interactive relation network for joint dialog act recognition and sentiment classification., in: AAAI, 2020, pp. 8665–8672. .
- [42] R. Socher, D. Chen, C.D. Manning, A. Ng, Reasoning with neural tensor networks for knowledge base completion, in: Advances in neural information processing systems, 2013, pp. 926–934.
- [43] R. Socher, A. Perelygin, J. Wu, J. Chuang, C.D. Manning, A. Ng, C. Potts, Recursive deep models for semantic compositionality over a sentiment treebank, in: Proceedings of the 2013 conference on empirical methods in natural language processing, 2013, pp. 1631–1642.
- [44] C. Busso, M. Bulut, C.-C. Lee, A. Kazemzadeh, E. Mower, S. Kim, J.N. Chang, S. Lee, S.S. Narayanan, IEMOCAP: interactive emotional dyadic motion capture database, Language Resour. Eval. 42 (4) (2008) 335.
- [45] V. Nair, G.E. Hinton, Rectified linear units improve restricted boltzmann machines, in: Proceedings of the 27th international conference on machine learning (ICML-10), 2010, pp. 807–814.
- [46] A. Graves, J. Schmidhuber, Framewise phoneme classification with bidirectional lstm and other neural network architectures, Neural Networks 18 (5–6) (2005) 602–610.
- [47] W. Li, L. Zhu, Y. Shi, K. Guo, E. Cambria, User reviews: sentiment analysis using lexicon integrated two-channel cnn-lstm family models, Appl. Soft Comput. 94 (2020) 106435.
- [48] D.P. Kingma, J. Ba, Adam: a method for stochastic optimization, arXiv preprint arXiv:1412.6980.
- [49] M. Schuster, K.K. Paliwal, Bidirectional recurrent neural networks, IEEE Trans. Signal Process. 45 (11) (1997) 2673–2681.
- [50] B. Schuller, M. Valster, F. Eyben, R. Cowie, M. Pantic, AVEC 2012: the continuous audio/visual emotion challenge, in: Proceedings of the 14th ACM international conference on Multimodal interaction, ACM, 2012, pp. 449–456.
- [51] S. Poria, D. Hazarika, N. Majumder, G. Naik, E. Cambria, R. Mihalcea, MELD: a multimodal multi-party dataset for emotion recognition in conversations, ACL (2019) 527–536.
- [52] Y. Susanto, A.G. Livingstone, B.C. Ng, E. Cambria, The hourglass model revisited, IEEE Intell. Syst. 35 (5) (2020) 96–102.
- [53] G. McKeown, M. Valstar, R. Cowie, M. Pantic, M. Schroder, The semaine database: annotated multimodal records of emotionally colored conversations between a person and a limited agent, IEEE Trans. Affective Comput. 3 (1) (2011) 5–17.
- [54] K. Cho, B. van Merrienboer, C. Gulcehre, D. Bahdanau, F. Bougares, H. Schwenk, Y. Bengio, Learning phrase representations using rnn encoder-decoder for statistical machine translation, in: Proceedings of the 2014 Conference on Empirical Methods in Natural Language Processing (EMNLP), 2014, pp. 1724– 1734
- [55] N. Srivastava, G. Hinton, A. Krizhevsky, I. Sutskever, R. Salakhutdinov, Dropout: a simple way to prevent neural networks from overfitting, J. Mach. Learn. Res. 15 (1) (2014) 1929–1958.

- [56] A. Paszke, S. Gross, F. Massa, A. Lerer, J. Bradbury, G. Chanan, T. Killeen, Z. Lin, N. Gimelshein, L. Antiga, et al., Pytorch: an imperative style, high-performance deep learning library, Advances in Neural Information Processing Systems (2019) 8024–8035.
- [57] S. Wold, K. Esbensen, P. Geladi, Principal component analysis, Chemometrics Intell. Lab. Syst. 2 (1–3) (1987) 37–52.



Wei Li received his Bachelor of Industrial Engineering from Shanghai Jiao Tong University in 2015. After that, he obtained his Master of Management Science and Engineering from University of Chinese Academy of Sciences in 2018. He enrolled as a PhD student under the supervision of Erik Cambria at NTU SCSE in 2019. His main research interests include sentiment analysis, natural language processing and deep learning. In particular, he is working on the construction of advanced deep learning models for sentiment analysis.



Wei Shao received the B.S. degree from the Peking University, Beijing, China, in 2020. He is currently working toward the Ph.D. degree at the Department of Computer Science, City University of Hong Kong. His research interests include the machine learning, natural language processing and information theory.



Shaoxiong Ji is a doctoral candidate at Aalto University, Finland and a visiting researcher at Finnish Institute for Health and Welfare. He received the bachelor's degree in Electronics and Information Engineering from Dalian University of Technology, China. Prior to Aalto, he did MPhil research at the University of Queensland, Australia, worked as research assistant at University of Technology Sydney, and did visiting research at Nanyang Technological University. His research interests include machine learning, natural language processing, and health informatics.



Erik Cambria is currently an Associate Professor with Nanyang Technological University, Singapore. His main research interests are AI and affective computing. He received the Ph.D. degree in computing science and mathematics through a joint programme between the University of Stirling, Stirling, U.K., and MIT Media Lab, Cambridge, MA, USA. He is the corresponding author of this article.